
Configurable Preselect



Magento Extension User Guide

Official extension page: Configurable Preselect



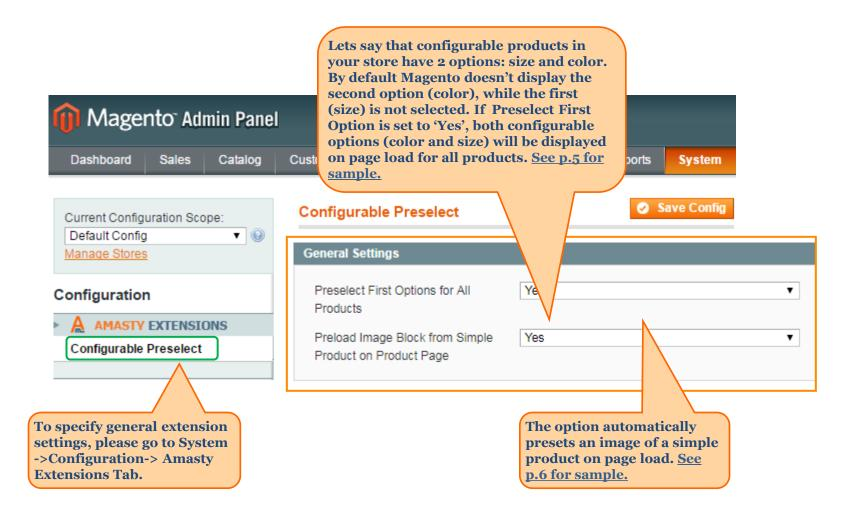
User Guide: Configurable Preselect

Table of contents:

1.	General extension settings 3
2.	Choose default product4
3.	Configurable Product's Page Samples5
	Create direct links to simple products on configurable product page7

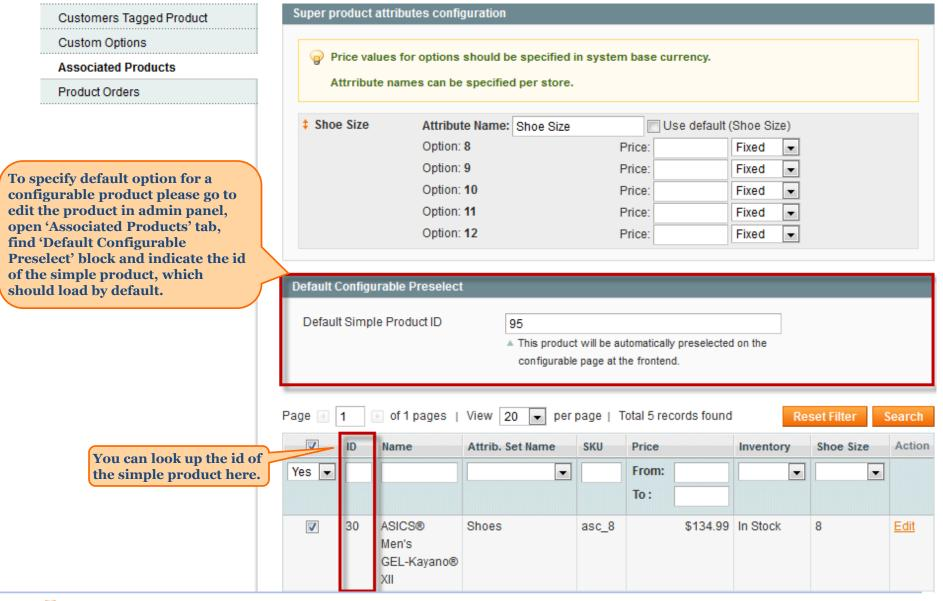


1. General extension settings





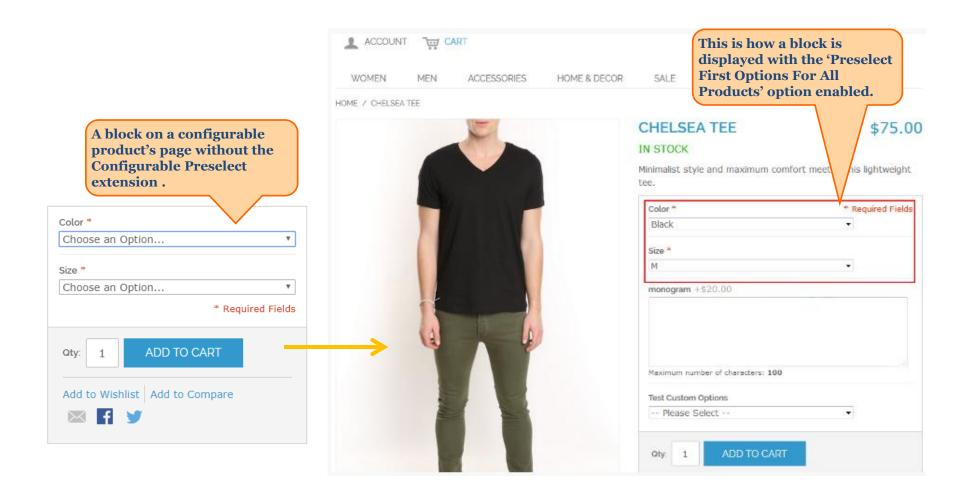
2. Choose default product





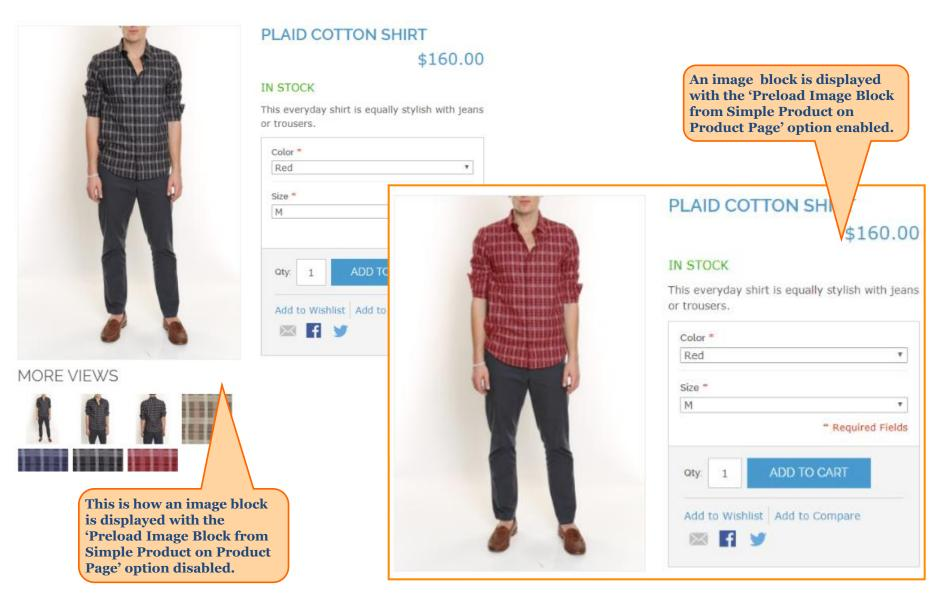
User Guide: <u>Configurable Preselect</u>

3. Configurable Product's Page Samples





3. Configurable Product's Page Samples





User Guide: Configurable Preselect

4. Direct links to simple products

You can also give direct link to an option of configurable product, by specifying id of the simple product in the url.

For example you have product url http://your_site_url.com/product.phtml. Add '?sel=' and id of the simple product after the url to get a link like this:

$\underline{http://yoururl.com/product.phtml?sel=2}$

When a customer opens such link, the configurable product page will display the simple product, id of which is indicated in the link.



Thank you!

Should you have any questions or feature suggestions, please send an email to:

http://amasty.com/support.html

Your feedback is absolutely welcome!



User Guide: Configurable Preselect