Get Cheapest Free

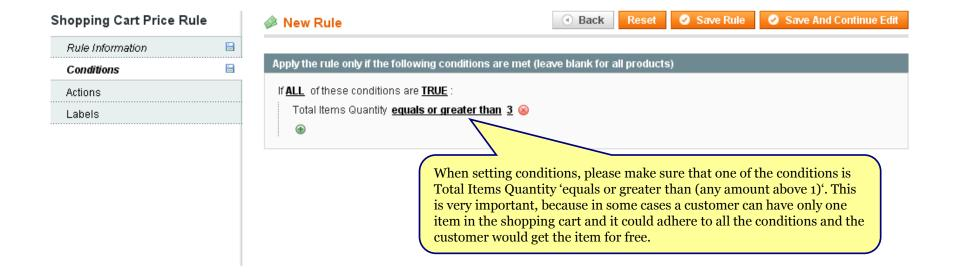


Magento Extension User Guide

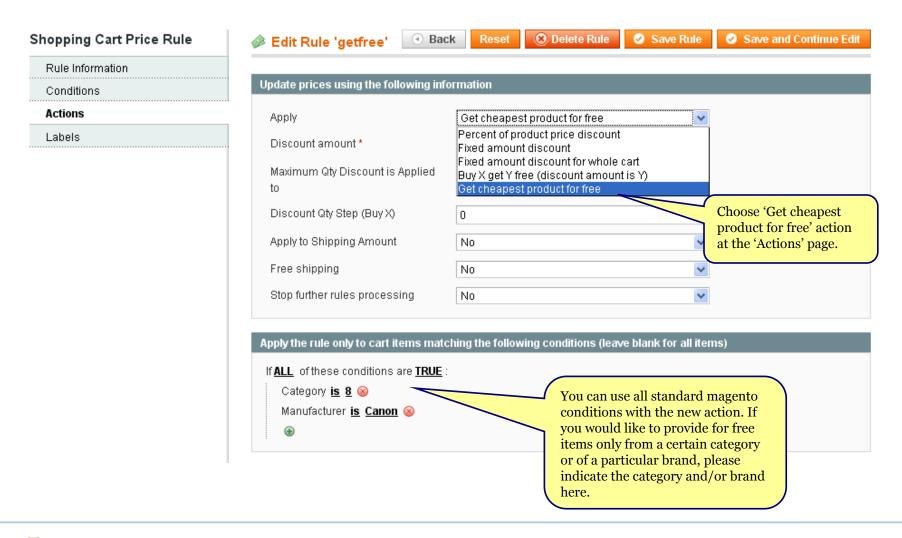
Official extension page: Get Cheapest Free



To enable your customers to get the cheapest item for free, please create corresponding shopping cart price rule. For this go to admin panel > Promotions > Shopping Cart Price Rules and click 'Add New Rule' button.





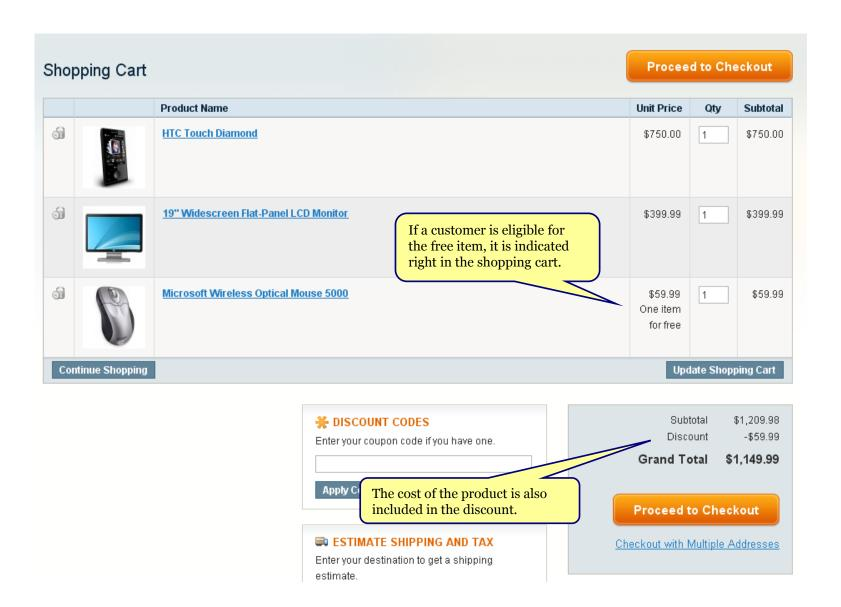




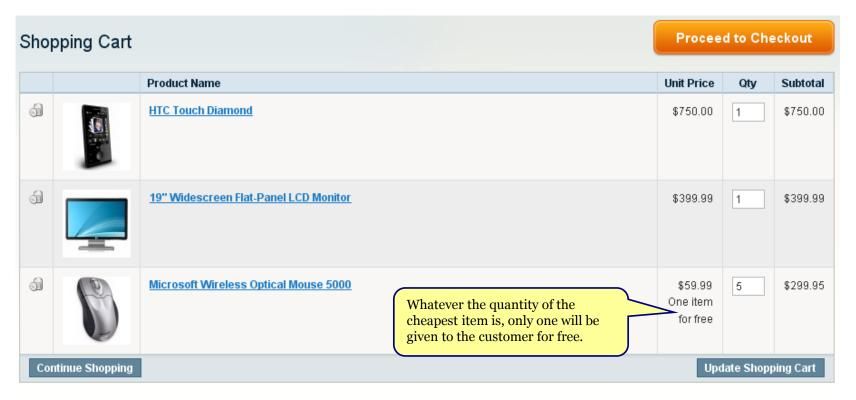
It is possible to give customers more than one cheapest item in one order. You can have discounts like 'Get 1 cheapest product free for each 3 purchased products', so if a customer buys 12 products, he/she will get 3 cheapest items for free. You can also limit the number of free items a customer can get in one order.

Delete Rule Save Rule Shopping Cart Price Rule Back Reset Save and Continue Edit Edit Rule 'getfree' Rule Information Update prices using the following information Conditions Actions Apply Get cheapest product for free Use 'Discount amount' field to Labels Discount amount * 3 indicate maximum amount of free items a customer can get in one Maximum Qty Discount is Applied 0 order. If you leave 'o' (zero), there Use 'Discount Qty Step (Buy X)' field to will be no limitation. specify how many products customers need to buy to get one free item. If you indicate 4 Discount Qty Step (Buy X) 4 like here, that means that from every 4 Apply to Shipping Amount items purchased customers will get 1 for No free (that means three products will be paid Free shipping No and one free). If you leave 'o' (zero), customers will get only 1 free item per order Stop further rules processing No (if conditions are met). Apply the rule only to cart items matching the following conditions (leave blank for all items) If ALL of these conditions are TRUE:















Thank you!

Should you have any questions or feature suggestions, please send an email to:

http://amasty.com/support.html

Your feedback is absolutely welcome!

