amasty

For more details see the Extended Order Grid extension page.

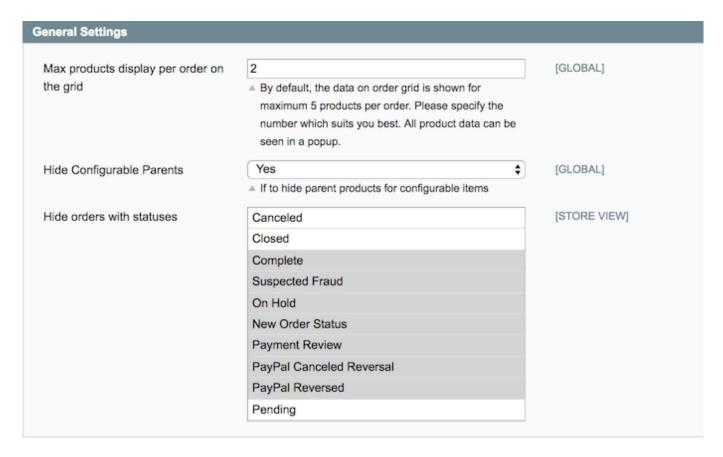
Guide for Extended Order Grid

Add more functionality and flexibility to Magento order grid. The Extended Order Grid extension provides you with the ability to add extra columns, utilize the advanced filtering, and save grid templates to switch the order grid view in a few clicks.

- Display additional data on the grid
- Search and sort data by additional parameters
- · Add product thumbnails to the grid
- Shipping and payments on the grid
- Exhaustive product information right on the grid

Extension Configuration

To configure the extension, please, go to **System** → **Configuration** → **Extended Order Grid**.



Max products display per order on the grid — limit the number of products to display on the grid from orders;

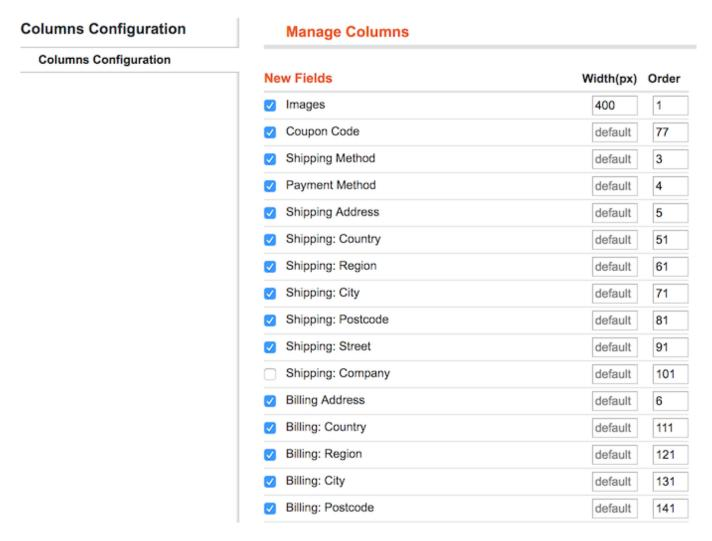
Hide Configurable Parents — choose **Yes** to hide configurable parent product's attributes from the order grid;



Hide orders with statuses — hide orders from the grid with the defined statuses.

Order Grid Configuration

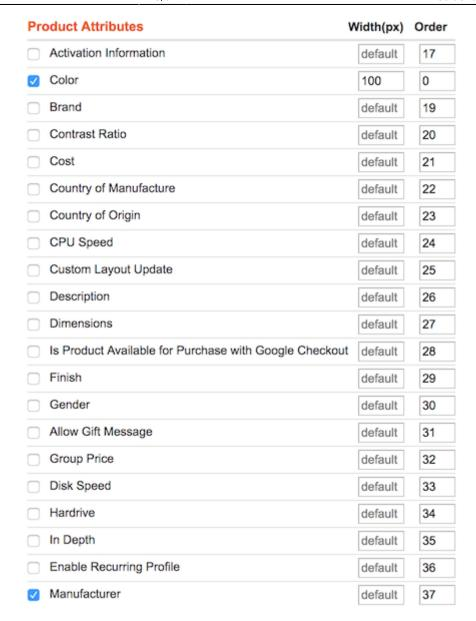
To add new columns to the order grid, please, go to **System** → **Amasty Extended Order Grid**.



Then, tick the fields you want to add to the order grid. In the **Order** column, you can adjust their position on the grid.

Default Fields	Width(px)	Order
✓ Order #	100	1
✓ Purchased On	default	10
✓ Bill to Name	default	11
✓ Ship to Name	default	12
G.T. (Base)	default	13
G.T. (Purchased)	default	14
✓ Status	default	2
✓ Purchased From (Store)	default	9
Action	default	16

Use the **Width** column to adjust the field's size on the grid.



When done, please, hit the **Save Columns** button.

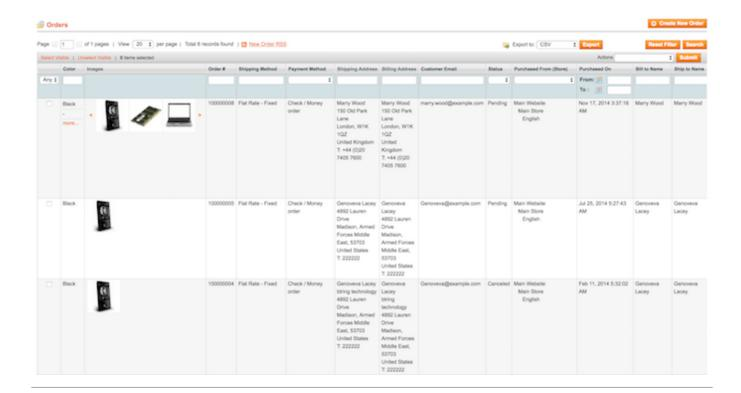


You can remove the default columns from the order grid using the **Default fields** section. Just unselect the required fields.

If you use other magento extensions which add columns to the order grid, please, specify the ID of the existing columns in the **Static Attributes** section.



Order Grid View



From:

https://amasty.com/docs/ - Amasty Extensions FAQ

Permanent link:

https://amasty.com/docs/doku.php?id=magento_1:extended_order_grid

